

Certificate of Analysis

QA SAMPLE - INFORMATIONAL ONLY

ICAL ID: 20240912-025 Sample: CA240912-006-023 Urb 10mg D9 Kiwi Lemonade Strain: Urb 10mg D9 Kiwi Lemonade Category: Ingestible Type: Other

Urb Lic.# 5511 95th Ave, Kenosha, WI, 53144 Kenosha, WI 53144

Lic.#

Batch#: 091024KL Batch Size Collected: Total Batch Size: Collected: 09/16/2024; Received: 09/16/2024 Completed: 09/16/2024

Moisture Δ9-ΤΗС **CBD Total Cannabinoids** Sum of Cannabinoids **Total Terpenes** NT NT NT NT NT NT Water Activity NT

Summary Batch Residual Solvents Microbials Mycotoxins Heavy Metals Pesticides

SOP Used RS-PREP-001 MICRO-PREP-001 PESTMYCO-LC-PREP-001 HM-PREP-001 PESTMYCO-LC-PREP-001/ PEST-GC-PREP-001

Pass 09/13/2024 **Pass** Complete 09/16/2024 Pass **Pass** 09/13/2024 **Pass**

Date Tested



Scan to see results

Cannabinoid Profile

LOD (mg/g) % mg/g Analyte LOQ (mg/g) LOD (mg/g) mg/g

Total THC=THCa * 0.877 + d9-THC + d8-THC: Total CBD = CBDa * 0.877 + CBD. Total Cannabinoids=(Acidic Cannabinoids)*0.877+Non-acidic Cannabinoids: Sum of Cannabinoids=Acidic Cannabinoids=Non-acidic Cannabinoids. LOD= Limit of Detection, LOQ= Limit of Quantitation, ND= Not Detected, NR= Not Reported. Potency is reported on a dry weight basis. Instrumentation and analysis SOPs used: Cannabinoids: UHPLC-DAD(POT-INST-005), Moisture: Moistur measured at 0-90% RH. All QA submitted by the client, All CA State Compliance sampled using SAMPL-SOP-001.

Terpene Profile

LOQ (mg/g) LOD (mg/g) % LOQ (mg/g) LOD (mg/g) % Analyte mg/g Analyte mg/g

NR= Not Reported (no analysis was performed), ND= Not Detected (the concentration is less then the Limit of Detection (LOD)). Analytical instrumentation used: HS-GC-MS; samples analyzed according to SOP TERP-INST-003.



Infinite Chemical Analysis Labs 8312 Miramar Mall San Diego, CA (858) 623-2740 www.infiniteCAL.com Lic# C8-000047-LIC

Josh Swider Lab Director, Managing Partner 09/16/2024

Confident LIMS All Rights Reserved coa.support@confidentlims.com (866) 506-5866 www.confidentlims.com





2 of 3



Certificate of Analysis

ICAL ID: 20240912-025 Sample: CA240912-006-023 Urb 10mg D9 Kiwi Lemonade Strain: Urb 10mg D9 Kiwi Lemonade Category: Ingestible Type: Other

Urb Lic. # 5511 95th Ave, Kenosha, WI, 53144 Kenosha, WI 53144

Lic.#

Batch#: 091024KL Batch Size Collected: Total Batch Size: Collected: 09/16/2024; Received: 09/16/2024 Completed: 09/16/2024

Residual Solvent Analysis

Category 1	LOQ LOD L	imit S	Status	Category 2		LOQ	LOD	Limit	Status	Category 2		LOQ	LOD	Limit	Status
	μg/g μg/g μg/g	µg/g			μg/g	μg/g	μg/g	μg/g			μg/g	μg/g	μg/g	μg/g	
1,2-Dichloro-Ethane	ND 0.264 0.088	1	Pass	Acetone	<loq< th=""><th>51.246</th><th>0.716</th><th>5000</th><th>Pass</th><th>n-Hexane</th><th>ND</th><th>0.281</th><th>0.027</th><th>290</th><th>Pass</th></loq<>	51.246	0.716	5000	Pass	n-Hexane	ND	0.281	0.027	290	Pass
Benzene	ND 0.052 0.017	1	Pass	Acetonitrile	3.5	0.42	0.14	410	Pass	Isopropanol	21.6	2.86	0.614	5000	Pass
Chloroform	ND 0.076 0.025	1	Pass	Butane	ND	4.849	0.748	5000	Pass	Methanol	29.9	2.602	0.867	3000	Pass
Ethylene Oxide	ND 0.579 0.179	1	Pass	Ethanol	ND	7.575	2.525	5000	Pass	Pentane	ND	5.075	1.692	5000	Pass
Methylene-Chloride	ND 0.729 0.08	1	Pass	Ethyl-Acetate	89.9	2.288	0.175	5000	Pass	Propane	ND	9.709	3.236	5000	Pass
Trichloroethene	ND 0.145 0.028	1	Pass	Ethyl-Ether	ND	2.869	0.389	5000	Pass	Toluene	ND	0.864	0.067	890	Pass
				Heptane	ND	2.859	0.496	5000	Pass	Xylenes	ND	2.572	0.326	2170	Pass

NR= Not Reported (no analysis was performed), ND= Not Detected (the concentration is less then the Limit of Detection (LOD)). Analytical instrumentation used: HS-GC-MS; samples analyzed according to SOP RS-INST-003.

Heavy Metal Screening

		LOQ	LOD	Limit	Status
	μg/g	μg/g	μg/g	µg/g	
Arsenic	ND	0.009	0.003	1.5	Pass
Cadmium	ND	0.002	0.001	0.5	Pass
Lead	0.008	0.004	0.001	0.5	Pass
Mercury	ND	0.014	0.005	3	Pass

NR= Not Reported (no analysis was performed), ND= Not Detected (the concentration is less then the Limit of Detection (LOD)). Analytical instrumentation used: ICP-MS; samples analyzed according to SOP HM-INST-003.

Microbiological Screening

	Limit	Result	<u>Status</u>
	CFU/g	CFU/g	
Aspergillus flavus		NR	NT
Aspergillus fumigatus		NR	NT
Aspergillus niger		NR	NT
Aspergillus terreus		NR	NT
STEC		NR	NT
Salmonella SPP		NR	NT

ND=Not Detected. Analytical instrumentation used:qPCR; samples analyzed according to SOP MICRO-INST-001.

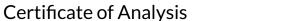


Infinite Chemical Analysis Labs 8312 Miramar Mall San Diego, CA (858) 623-2740 www.infiniteCAL.com Lic# C8-0000047-LIC

Josh M Swider
Josh Swider

Josh Swider Lab Director, Managing Partner 09/16/2024 Confident LIMS
All Rights Reserved
coa.support@confidentlims.com
(866) 506-5866
www.confidentlims.com





QA SAMPLE - INFORMATIONAL ONLY

Status

Tested

Tested

Tested

Tested

Pass Pass

Limit

µg/kg



ICAL ID: 20240912-025 Sample: CA240912-006-023 Urb 10mg D9 Kiwi Lemonade Strain: Urb 10mg D9 Kiwi Lemonade Category: Ingestible Type: Other

Lic.# 5511 95th Ave, Kenosha, WI, 53144 Kenosha, WI 53144

Lic.#

Batch#: 091024KL Batch Size Collected: Total Batch Size: Collected: 09/16/2024; Received: 09/16/2024 Completed: 09/16/2024

Chemical Residue Screening

Category 1		LOQ	LOD	Status	Mycotoxins		LOQ	LOD
	μg/g	µg/g	µg/g		-	μg/kg	µg/kg	µg/kg
Aldicarb	ND	0.065	0.022	Pass	B1	ND	7.88	2.6
Carbofuran	ND	0.030	0.009	Pass	B2	ND	6.18	2.04
Chlordane	ND	0.075	0.025	Pass	G1	ND	8.99	2.97
Chlorfenapyr	ND	0.075	0.025	Pass	G2	ND	5.72	1.89
Chlorpyrifos	ND	0.053	0.018	Pass	Ochratoxin A	ND	11.72	3.87
Coumaphos	ND	0.056	0.018	Pass	Total Aflatoxins	ND		
Daminozide Daminozide	ND	0.079	0.026	Pass				
Dichlorvos	ND	0.067	0.022	Pass				
Dimethoate	ND	0.036	0.012	Pass				
Ethoprophos	ND	0.053	0.017	Pass				
Etofenprox	ND	0.030	0.008	Pass				
Fenoxycarb	ND	0.043	0.014	Pass				
Fipronil	ND	0.045	0.015	Pass				
lmazalil	ND	0.047	0.016	Pass				
Methiocarb	ND	0.047	0.016	Pass				
Mevinphos	ND	0.042	0.014	Pass				
Paclobutrazol	ND	0.040	0.013	Pass				
Parathion Methyl	ND	0.024	0.008	Pass				
Propoxur	ND	0.047	0.016	Pass				
Spiroxamine	ND	0.032	0.011	Pass				
Thiacloprid	ND	0.042	0.014	Pass				

Category 2		LOQ	LOD	Limit	Status	Category 2		LOQ	LOD	Limit	Status
	μg/g	μg/g	µg/g	μg/g			μg/g	μg/g	μg/g	µg/g	
Abamectin	ND	0.030	0.010	0.3	Pass	Kresoxim Methyl	ND	0.038	0.012	1	Pass
Acephate	ND	0.050	0.016	5	Pass	Malathion	ND	0.035	0.012	5	Pass
Acequinocyl	ND	0.059	0.019	4	Pass	Metalaxyl	ND	0.031	0.010	15	Pass
Acetamiprid	ND	0.044	0.015	5	Pass	Methomyl	ND	0.048	0.016	0.1	Pass
Azoxystrobin	ND	0.029	0.010	40	Pass	Myclobutanil	ND	0.055	0.018	9	Pass
Bifenazate	ND	0.035	0.012	5	Pass	Naled	ND	0.051	0.017	0.5	Pass
Bifenthrin	ND	0.040	0.013	0.5	Pass	Oxamyl	ND	0.046	0.015	0.3	Pass
Boscalid	ND	0.060	0.020	10	Pass	Pentachloronitrobenzene	ND	0.054	0.018	0.2	Pass
Captan	ND	0.358	0.120	5	Pass	Permethrin	ND	0.030	0.008	20	Pass
Carbaryl	ND	0.049	0.016	0.5	Pass	Phosmet	ND	0.038	0.012	0.2	Pass
Chlorantraniliprole	ND	0.063	0.021	40	Pass	Piperonyl Butoxide	ND	0.030	0.008	8	Pass
Clofentezine	ND	0.039	0.013	0.5	Pass	Prallethrin	ND	0.068	0.023	0.4	Pass
Cyfluthrin	ND	0.056	0.019	1	Pass	Propiconazole	ND	0.059	0.019	20	Pass
Cypermethrin	ND	0.044	0.015	1	Pass	Pyrethrins	ND	0.030	0.004	1	Pass
Diazinon	ND	0.030	0.006	0.2	Pass	Pyridaben	ND	0.035	0.012	3	Pass
Dimethomorph	ND	0.042	0.014	20	Pass	Spinetoram	ND	0.030	0.006	3	Pass
Etoxazole	ND	0.030	0.008	1.5	Pass	Spinosad	ND	0.030	0.004	3	Pass
Fenhexamid	ND	0.039	0.013	10	Pass	Spiromesifen	ND	0.042	0.014	12	Pass
Fenpyroximate	ND	0.030	0.010	2	Pass	Spirotetramat	ND	0.041	0.013	13	Pass
Flonicamid	ND	0.081	0.027	2	Pass	Tebuconazole	ND	0.044	0.014	2	Pass
Fludioxonil	ND	0.046	0.015	30	Pass	Thiamethoxam	ND	0.055	0.018	4.5	Pass
Hexythiazox	ND	0.078	0.026	2	Pass	Trifloxystrobin	ND	0.031	0.010	30	Pass
<u>Imidacloprid</u>	ND	0.071	0.023	3	Pass						

Other Analyte(s):

NR= Not Reported (no analysis was performed), ND= Not Detected (the concentration is less then the Limit of Detection (LOD)). Analytical instrumentation used: LC-MS-MS & GC-MS-MS; samples analyzed according to SOPs PESTMYCO-LC-INST-004 and PEST-GC-INST-003.



Infinite Chemical Analysis Labs 8312 Miramar Mall San Diego, CA (858) 623-2740 www.infiniteCAL.com Lic# C8-0000047-LIC

Josh Swider

Lab Director, Managing Partner 09/16/2024

Confident LIMS All Rights Reserved coa.support@confidentlims.com (866) 506-5866 www.confidentlims.com



PharmLabs San Diego Certificate of Analysis

Sample Urb 10mg D9 Kiwi Lemonade 091024KL

Delta9 THC 0.28% THCa ND Total THC (THCa * 0.877 + THC) 0.28% Delta8 THC 0.01%



Sample ID SD240912-047 (99216)		Moste	rix Edible
		Muli	ix Edible
Tested for Lifted Made	D : 1 0 40 0004		
Sampled -	Received Sep 12, 2024	Reported Sep 13, 2024	
Analyses executed CAN+	Unit Mass (g) 19.125	Num. of Servings 5	Serving Size (g) 3.83

CAN+ - Cannabinoids Analysis

Analyzed Sep 13, 2024 | Instrument HPLC-VMD | Method SOP-001
The expanded Uncertainty of the Cannabinoid analysis is approximately \$\mathcal{J}\$.806% at the 95% Confidence Level

Analyte	LOD mg/g	LOQ mg/g	Result %	Result mg/g	Result mg/Serving	Result mg/Unit
Cannabidivarin (CBDV)	0.039	0.16	ND	ND	ND	ND
Cannabidibutol (CBDb)	0.011	0.03	ND	ND	ND	ND
Cannabidiolic Acid (CBDA)	0.001	0.16	ND	ND	ND	ND
Cannabigerol Acid (CBGA)	0.001	0.16	ND	ND	ND	ND
Cannabigerol (CBG)	0.001	0.16	ND	ND	ND	ND
Cannabidiol (CBD)	0.001	0.16	ND	ND	ND	ND
Tetrahydrocannabivarin (THCV)	0.001	0.16	ND	ND	ND	ND
Cannabinol (CBN)	0.001	0.16	ND	ND	ND	ND
Tetrahydrocannabinol (Δ9-THC)	0.003	0.16	0.28	2.85	10.92	54.51
Δ8-tetrahydrocannabinol (Δ8-THC)	0.004	0.16	0.01	0.10	0.38	1.91
Cannabicyclol (CBL)	0.002	0.16	ND	ND	ND	ND
Cannabichromene (CBC)	0.002	0.16	ND	ND	ND	ND
Tetrahydrocannabinolic Acid (THCA)	0.001	0.16	ND	ND	ND	ND
Total THC (THCa * 0.877 + ∆ 9THC)			0.28	2.85	10.92	54.51
Total THC + Δ8THC (THCa * 0.877 + Δ9THC + Δ8THC)			0.30	2.95	11.30	56.42
Total CBD (CBDa * 0.877 + CBD)			ND	ND	ND	ND
Total CBG (CBGa * 0.877 + CBG)			ND	ND	ND	ND
Total Cannabinoids Analyzed			0.30	2.95	11.30	56.42

UI Unidentified
ND Not Detected
N/A Not Applicable
NT Not Reported
LOD Limit of Detection
LOQ Limit of Quantification
4.0Q Detected
VULOL Above upper limit of linearity
CFU/g Colonyl Forming Units per 1 gram
TNTC Too Numerous to Count

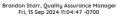


DCC license: C8-0000098-LIC DEA license: RP0611043 ISO/IEC 17025:2017 Acc. L17-427-1



Authorized Signature

Brandon Starr







Certificate of Analysis

QA SAMPLE - INFORMATIONAL ONLY

1 of 3

ICAL ID: 20240910-021 Sample: CA240910-012-024 Urb 10mg D9 Peach Mango Watermelon Strain: Urb 10mg D9 Peach Mango Watermelon Category: Ingestible Type: Other

Lic. # 5511 95th Ave, Kenosha, WI, 53144 Kenosha, WI 53144

Lic.#

Batch#: 090924PMW Batch Size Collected: Total Batch Size: Collected: 09/12/2024; Received: 09/12/2024 Completed: 09/12/2024

Moistu NT Water Act NT	NT		CBD NT	Total Cannabinoids NT	Sum of Cannabinoids NT	Total Terpenes NT
Summary	SOP Used	Date Tested				
Batch Residual Solvents Microbials Mycotoxins Heavy Metals Pesticides	RS-PREP-001 MICRO-PREP-001 PESTMYCO-LC-PREP-001 HM-PREP-001 PESTMYCO-LC-PREP-001/ PEST-GC-PREP-001	09/11/2024 09/11/2024 09/12/2024 09/11/2024 09/11/2024	Pass Pass Pass Pass Pass Pass			
					Sc	an to see results

Cannabinoid Profile

Total THC=THCa*0.877 + d9-THC + d8-THC; Total CBD = CBDa*0.877 + CBD. Total Cannabinoids=(Acidic Cannabinoids)*0.877+Non-acidic Cannabinoids; Sum of Cannabinoids=Acidic Cannabinoids+Non-acidic Cannabinoids. LOD=Limit of Detection, LOQ=Limit of Quantitation, ND= Not Detected, NR= Not Reported. Potency is reported on a dry weight basis. Instrumentation and analysis SOPs used: Cannabinoids:UHPLC-DDD(POT-INST-005), Moisture:Moisture Analyzer (MOISTURE-001), Water Activity: Water Activity Meter (WA-INST-002), Foreign Material:Microscope (FOREIGN-001). Density measured at 19-24 °C, Water Activity measured at 0-90% RH. All QA submitted by the client, All CA State Compliance sampled using SAMPL-SOP-001.

Terpene Profile

 Analyte
 LOQ (mg/g)
 LOD (mg/g)
 M mg/g
 Analyte
 LOQ (mg/g)
 LOD (mg/g)
 % mg/g

NR= Not Reported (no analysis was performed), ND= Not Detected (the concentration is less then the Limit of Detection (LOD)). Analytical instrumentation used: HS-GC-MS; samples analyzed according to SOP TERP-INST-003.



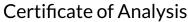
Infinite Chemical Analysis Labs 8312 Miramar Mall San Diego, CA (858) 623-2740 www.infiniteCAL.com Lic# C8-000047-LIC

Josh M Swider

Josh Swider

Josh Swider Lab Director, Managing Partner 09/12/2024 Confident LIMS
All Rights Reserved
coa.support@confidentlims.com
(866) 506-5866





QA SAMPLE - INFORMATIONAL ONLY

2 of 3

ICAL ID: 20240910-021 Sample: CA240910-012-024 Urb 10mg D9 Peach Mango Watermelon Strain: Urb 10mg D9 Peach Mango Watermelon Category: Ingestible Type: Other

Urb Lic. # 5511 95th Ave, Kenosha, WI, 53144 Kenosha, WI 53144

Lic.#

Batch#: 090924PMW Batch Size Collected: Total Batch Size: Collected: 09/12/2024; Received: 09/12/2024 Completed: 09/12/2024

Residual Solvent Analysis

Category 1	LOQ LOD	Limit S	Status	Category 2		LOQ	LOD	Limit	Status	Category 2		LOQ	LOD	Limit	Status
	μg/g μg/g μg/g	μg/g			μg/g	μg/g	μg/g	μg/g			μg/g	μg/g	μg/g	μg/g	
1,2-Dichloro-Ethane	ND 0.264 0.088	1	Pass	Acetone	ND	51.246	0.716	5000	Pass	n-Hexane	ND	0.281	0.027	290	Pass
Benzene	ND 0.052 0.017	1	Pass	Acetonitrile	ND	0.42	0.14	410	Pass	Isopropanol	ND	2.86	0.614	5000	Pass
Chloroform	ND 0.076 0.025	1	Pass	Butane	ND	4.849	0.748	5000	Pass	Methanol	ND	2.602	0.867	3000	Pass
Ethylene Oxide	ND 0.579 0.179	1	Pass	Ethanol	ND	7.575	2.525	5000	Pass	Pentane	ND	5.075	1.692	5000	Pass
Methylene-Chloride	ND 0.729 0.08	1	Pass	Ethyl-Acetate	ND	2.288	0.175	5000	Pass	Propane	ND	9.709	3.236	5000	Pass
Trichloroethene	ND 0.145 0.028	1	Pass	Ethyl-Ether	ND	2.869	0.389	5000	Pass	Toluene	ND	0.864	0.067	890	Pass
				Heptane	ND	2.859	0.496	5000	Pass	Xylenes	ND	2.572	0.326	2170	Pass

NR= Not Reported (no analysis was performed), ND= Not Detected (the concentration is less then the Limit of Detection (LOD)). Analytical instrumentation used: HS-GC-MS; samples analyzed according to SOP RS-INST-003.

Heavy Metal Screening

		LOQ	LOD	Limit	Status
	μg/g	μg/g	μg/g	µg/g	
Arsenic	ND	0.009	0.003	1.5	Pass
Cadmium	ND	0.002	0.001	0.5	Pass
Lead	0.004	0.004	0.001	0.5	Pass
Mercury	ND	0.014	0.005	3	Pass

NR= Not Reported (no analysis was performed), ND= Not Detected (the concentration is less then the Limit of Detection (LOD)). Analytical instrumentation used: ICP-MS; samples analyzed according to SOP HM-INST-003.

Microbiological Screening

	Limit	Result	Status
	CFU/g	CFU/g	
Aspergillus flavus		NR	NT
Aspergillus fumigatus		NR	NT
Aspergillus niger		NR	NT
Aspergillus terreus		NR	NT
STEC		Not Detected	Pass
Salmonella SPP		Not Detected	Pass

ND=Not Detected. Analytical instrumentation used:qPCR; samples analyzed according to SOP MICRO-INST-001.



Infinite Chemical Analysis Labs 8312 Miramar Mall San Diego, CA (858) 623-2740 www.infiniteCAL.com Lic# C8-0000047-LIC

Josh Swider
Lab Director, Managing Partner
09/12/2024

Confident LIMS
All Rights Reserved
coa.support@confidentlims.com
(866) 506-5866
www.confidentlims.com





QA SAMPLE - INFORMATIONAL ONLY

3 of 3

Status

Tested

Tested

Tested

Tested

Pass

Pass

ICAL ID: 20240910-021 Sample: CA240910-012-024 Urb 10mg D9 Peach Mango Watermelon Strain: Urb 10mg D9 Peach Mango Watermelon Category: Ingestible Type: Other

ND

Lic. # 5511 95th Ave, Kenosha, WI, 53144 Kenosha, WI 53144

Lic.#

Batch#: 090924PMW Batch Size Collected: Total Batch Size: Collected: 09/12/2024; Received: 09/12/2024 Completed: 09/12/2024

µg/kg

2.6

2.04

2.97

1.89

3.87

μg/kg 7.88

6.18

8.99

5.72

11.72

µg/kg

NĎ

ND

ND

ND

ND

ND

Limit

µg/kg

Chemical Residue Screening

Category 1		LOQ	LOD	Status	Mycotoxins
	μg/g	μg/g	μg/g		
Aldicarb	ND	0.065	0.022	Pass	B1
Carbofuran	ND	0.030	0.009	Pass	B2
Chlordane	ND	0.075	0.025	Pass	G1
Chlorfenapyr	ND	0.075	0.025	Pass	G2
Chlorpyrifos	ND	0.053	0.018	Pass	Ochratoxin A
Coumaphos	ND	0.056	0.018	Pass	Total Aflatoxins
Daminozide	ND	0.079	0.026	Pass	
Dichlorvos	ND	0.067	0.022	Pass	
Dimethoate	ND	0.036	0.012	Pass	
Ethoprophos	ND	0.053	0.017	Pass	
Etofenprox	ND	0.030	0.008	Pass	
Fenoxycarb	ND	0.043	0.014	Pass	
Fipronil	ND	0.045	0.015	Pass	
lmazalil	ND	0.047	0.016	Pass	
Methiocarb	ND	0.047	0.016	Pass	
Mevinphos	ND	0.042	0.014	Pass	
Paclobutrazol	ND	0.040	0.013	Pass	
Parathion Methyl	ND	0.024	0.008	Pass	
Propoxur	ND	0.047	0.016	Pass	
Spiroxamine	ND	0.032	0.011	Pass	

0.042

0.014

Category 2		LOQ	LOD	Limit	Status	Category 2		LOQ	LOD	Limit	Status
	μg/g	μg/g	µg/g	μg/g			μg/g	µg/g	μg/g	µg/g	·
Abamectin	ND	0.030	0.010	0.3	Pass	Kresoxim Methyl	ND	0.038	0.012	1	Pass
Acephate	ND	0.050	0.016	5	Pass	Malathion	ND	0.035	0.012	5	Pass
Acequinocyl	ND	0.059	0.019	4	Pass	Metalaxyl	ND	0.031	0.010	15	Pass
Acetamiprid	ND	0.044	0.015	5	Pass	Methomyl	ND	0.048	0.016	0.1	Pass
Azoxystrobin	ND	0.029	0.010	40	Pass	Myclobutanil	ND	0.055	0.018	9	Pass
Bifenazate	ND	0.035	0.012	5	Pass	Naled	ND	0.051	0.017	0.5	Pass
Bifenthrin	ND	0.040	0.013	0.5	Pass	Oxamyl	ND	0.046	0.015	0.3	Pass
Boscalid	ND	0.060	0.020	10	Pass	Pentachloronitrobenzene	ND	0.054	0.018	0.2	Pass
Captan	ND	0.358	0.120	5	Pass	Permethrin	ND	0.030	0.008	20	Pass
Carbaryl	ND	0.049	0.016	0.5	Pass	Phosmet	ND	0.038	0.012	0.2	Pass
Chlorantraniliprole	ND	0.063	0.021	40	Pass	Piperonyl Butoxide	ND	0.030	0.008	8	Pass
Clofentezine	ND	0.039	0.013	0.5	Pass	Prallethrin	ND	0.068	0.023	0.4	Pass
Cyfluthrin	ND	0.056	0.019	1	Pass	Propiconazole	ND	0.059	0.019	20	Pass
Cypermethrin	ND	0.044	0.015	1	Pass	Pyrethrins	ND	0.030	0.004	1	Pass
Diazinon	ND	0.030	0.006	0.2	Pass	Pyridaben	ND	0.035	0.012	3	Pass
Dimethomorph	ND	0.042	0.014	20	Pass	Spinetoram	ND	0.030	0.006	3	Pass
Etoxazole	ND	0.030	0.008	1.5	Pass	Spinosad	ND	0.030	0.004	3	Pass
Fenhexamid	ND	0.039	0.013	10	Pass	Spiromesifen	ND	0.042	0.014	12	Pass
Fenpyroximate	ND	0.030	0.010	2	Pass	Spirotetramat	ND	0.041	0.013	13	Pass
Flonicamid	ND	0.081	0.027	2	Pass	Tebuconazole	ND	0.044	0.014	2	Pass
Fludioxonil	ND	0.046	0.015	30	Pass	Thiamethoxam	ND	0.055	0.018	4.5	Pass
Hexythiazox	ND	0.078	0.026	2	Pass	Trifloxystrobin	ND	0.031	0.010	30	Pass
<u>Imidacloprid</u>	ND	0.071	0.023	3	Pass			·			

Pass

Other Analyte(s):

NR= Not Reported (no analysis was performed), ND= Not Detected (the concentration is less then the Limit of Detection (LOD)). Analytical instrumentation used: LC-MS-MS & GC-MS-MS; samples analyzed according to SOPs PESTMYCO-LC-INST-004 and PEST-GC-INST-003.



Thiacloprid

Infinite Chemical Analysis Labs 8312 Miramar Mall San Diego, CA (858) 623-2740 www.infiniteCAL.com Lic# C8-0000047-LIC

Josh III SWIDER

Josh Swider

Josh Swider Lab Director, Managing Partner 09/12/2024 Confident LIMS All Rights Reserved coa.support@confidentlims.com (866) 506-5866 www.confidentlims.com



PharmLabs San Diego Certificate of Analysis

Sample Urb 10mg D9 Peach Mango Watermelon 090924PMW

Delta9 THC 0.27% THCa ND Total THC (THCa * 0.877 + THC) 0.27% Delta8 THC ND



Sample ID SD240910-061 (99125) Tested for Lifted Made		Matrix	Edible
Sampled -	Received Sep 10, 2024	Reported Sep 12, 2024	
Analyses executed CAN+	Unit Mass (g) 20.503	Num. of Servings 5	Serving Size (g) 4.1

CAN+ - Cannabinoids Analysis

Analyzed Sep 12, 2024 | Instrument HPLC-VWD | Method SOP-001

The expanded Uncertainty of the Cannabinoid analysis is approximately ₹.806% at the 95% Co	nfidence Level					
Analyte	LOD mg/g	LOQ mg/g	Result %	Result mg/g	Result mg/Serving	Result mg/Unit
Cannabidivarin (CBDV)	0.039	0.16	ND	ND	ND	ND
Cannabidibutol (CBDb)	0.011	0.03	ND	ND	ND	ND
Cannabidiolic Acid (CBDA)	0.001	0.16	ND	ND	ND	ND
Cannabigerol Acid (CBGA)	0.001	0.16	ND	ND	ND	ND
Cannabigerol (CBG)	0.001	0.16	ND	ND	ND	ND
Cannabidiol (CBD)	0.001	0.16	ND	ND	ND	ND
Tetrahydrocannabivarin (THCV)	0.001	0.16	ND	ND	ND	ND
Cannabinol (CBN)	0.001	0.16	ND	ND	ND	ND
Tetrahydrocannabinol (Δ9-THC)	0.003	0.16	0.27	2.71	11.11	55.56
Δ8-tetrahydrocannabinol (Δ8-THC)	0.004	0.16	ND	ND	ND	ND
Cannabicyclol (CBL)	0.002	0.16	ND	ND	ND	ND
Cannabichromene (CBC)	0.002	0.16	ND	ND	ND	ND
Tetrahydrocannabinolic Acid (THCA)	0.001	0.16	ND	ND	ND	ND
Total THC (THCa * 0.877 + Δ9THC)			0.27	2.71	11.11	55.56
Total THC + Δ8THC (THCa * 0.877 + Δ9THC + Δ8THC)			0.27	2.71	11.11	55.56
Total CBD (CBDa * 0.877 + CBD)			ND	ND	ND	ND
Total CBG (CBGa * 0.877 + CBG)			ND	ND	ND	ND
Total Cannabinoids Analyzed			0.27	2.71	11.11	55.56

UI Unidentified
ND Not Detected
N/A Not Applicable
NT Not Reported
LOD Limit of Detection
LOQ Limit of Quantification
4.0Q Detected
VULOL Above upper limit of linearity
CFU/g Colonyl Forming Units per 1 gram
TNTC Too Numerous to Count



DCC license: C8-0000098-LIC DEA license: RP0611043 ISO/IEC 17025:2017 Acc. L17-427-1



Authorized Signature

Brandon Starr

Brandon Starr, Quality Assurance Manager Thu, 12 Sep 2024 11:23:44 -0700

